# Customer User Guide: - Verified Gross Mass (VGM) -How to Submit VGM Data To Hapag-Lloyd

Hapag-Lloyd - June, 7 2016



## Verified Gross Mass (VGM): How to submit VGM data to Hapag-Lloyd

As of July 1, 2016, only containers with a 'Verified Gross Mass' (VGM) can be loaded on board of a SOLAS relevant vessel. <u>Find out here</u> how to obtain the 'Verified Gross Mass'. It is highly appreciated and recommended by SOLAS that the submission of the VGM is done via electronic channels. Thereby, all involved parties avoid any delays or errors during the transmission.

In order to meet all requirements and to prevent unfavourable cases, Hapag-Lloyd has designed various solutions which offer quick transmission and finally, safer transports. The container's tare weight is not only available on the container door. You can find it within our <u>'Online Business'</u> section website as well. The submission of the VGM data is possible after a quick registration via our 'webVGM' or the 'VGM Excel Template'. Our applications offer a monitoring of your VGM status as well as a VGM reminder e-mail. In the following, you will find further explanations and descriptions of our Hapag-Lloyd VGM tools and supported channels like portals.

#### 1. Contents

2.	How	to get the Container Tare Weight?	3
	2.1	Find the container tare weight via Website Tracing	3
	2.1.1	If the entered container number is not known to Hapag-Lloyd	
	2.1.2	Using of the Hapag-Lloyd 'GetInfo' Tool	4
3.	How	to submit and monitor Verified Gross Mass via the Website?	5
	3.1	How to register to use the Online Business features	5
	3.1.2	Full Registration for Online Business features (including VGM)	7
	3.2	Where to get the cut-off dates to submit VGM data?	8
	3.2.1	Cut-off dates in the Booking-Confirmation PDF	9
	3.2.2	Cut-off dates on our Website - via 'Shipments Details'	10
	3.2.3	Cut-off dates via our Website - via 'Interactive Schedule'	10
	3.3	Submission of VGM via our Website	11
	3.3.1	Navigation to 'WebVGM'	11
	3.3.2	WebVGM submission screen for all registered users	12
	3.3.3	'WebVGM' warning / error messages and what to do	13
	3.3.4	The use of 'Add Details' within 'WebVGM'	14
	3.4	Submission via the Hapag-Lloyd 'VGM-Excel Template'	14
	3.4.1	How to work with the 'VGM Excel Template'	15
	3.5	VGM Monitoring with 'WebVGM'	16
	3.5.1	'webVGM' Filter Options	16
	3.5.2	'My Shipments' – for full registered users only	17
	3.5.3	'My Transmissions' – for all kind of registered users	18
	3.6	Submission via bilateral EDI with VERMAS, IFTMIN or ANSI 304	18
	3.7	No VGM submission via eaSI Shipping Instructions	18
	3.8	Submission via Portals	19
	3.9	VGM Answer Message (E-Mail): Reject / Accept / Conditional Accept	20
4.	Нара	ag-Lloyd VGM support	21
	4.1	VGM 'Reminder Mail'	21






## 2. How to get the Container Tare Weight?

#### 2.1 Find the container tare weight via Website Tracing

Container tare weight of a specific container is displayed within the tracing function on our <u>Website</u>. Enter the respective container number and click the 'Trace' button.



If your container number is known to us, you will automatically be forwarded to our Online Business Tracing feature where the tare weight is displayed.

Tracing by	y Containe	r					\$
HIDE							
Enter a container number to re	ceive tracing information. Use also	o the Vessel Tra	cing for the cur	rent vessel schedul	e.		
Container No. CAXU 727	4202 (e.g. HLCU1234567)						0
						Find	Clear
HIDE							
Container Information							
Type 42GP Descript	ion GENERAL PURPOSE CONT		Dimension 4	40' X 8' X 8'6"	<b>Tare</b> 3700	Max. Payload	26840
Last Movement							
The container departed fror	n RADOMSKO at 2016-05-30 .						
							0
Status	Place of Activity	Date	Time	Transport			Voyage No.
Arrival in	GDYNIA	2016-05-27	16:51	Truck			





2.1.1 If the entered container number is not known to Hapag-Lloyd

You will receive a warning message "Container for given Container-Number not found."

by Container by Booking 🛱 Enhanced Search via E-Mail: GetInfo		
Tracing by Container <sup>@</sup>		弇
Enter a container number to receive tracing information. Use also the Vessel Tracing for the current vessel schedule.		
Container No. HLCU 4578912 (e.g. HLCU1234567) Container for given Container-Number not found.		0
	Find	Clear

Please check if your container number is correct. If your container number is correct, but not found in our system, please contact your local Hapag-Lloyd point of entry to help to locate the problem together with you.

#### 2.1.2 Using of the Hapag-Lloyd 'GetInfo' Tool

As an alternative to our online service you can receive tare weight information in your e-mail mailbox by using our simple GetInfo Message Service. Send an email to <u>getinfo@hlag.com</u>. Enter the letter "T" for Tracing Information or a "C" for Container Specifications only in the subject line, followed by a colon and the container number – e. g. "C:HLCU1234567"

- Enter up to 3 container numbers each separated by a (;) semicolon.
- Include no spaces.
- Send the e-mail

То:	'getinfo@hlag.com'	To:	'getinfo@hlag.com'
Cc:		Cc:	
Subject:	T:HLCU1234567	Subject:	C:HLCU1234567

You will instantly receive a reply mail, which will look like next page example.





슈

Back to Overview

Dear Customer, thank you for your tracing request by mail. Container: HLCU 1234567 Type: 45GP Description: HIGH CUBE CONT. Dimensions: 40' X 8' X 9'6" Max. Gross: 32500 kg 71650 lbs 3940 kg Tare: 8686 lbs Max. Payload: 28560 kg 62963 lbs Last movement: The container was loaded in HAMBURG at 2016-03-24 . Actual Movements: STATUS PLACE OF ACTIVITY DATE TIME TRANSPORT VOYAGE Gate out empty FRANKFURT AM MAIN 2016-03-18 16:22 Truck Arrival in HAMBURG 2016-03-21 18:22 Truck Loaded HAMBURG 2016-03-24 09:29 MSC TAMARA NW611A Planned Movements: PLACE OF ACTIVITY TIME TRANSPORT DATE STATUS VOYAGE Discharge CALLAO 2016-04-15 03:00 MSC TAMARA NW611A Please find our Terms of Use at the below link. www.hapag-lloyd.com/en/legal terms.html

Page | 5

### 3. How to submit and monitor Verified Gross Mass via the Website?

#### 3.1 How to register to use the Online Business features

To use the submission of the VGM Data you have to be a registered user of the <u>Hapag-Lloyd Online</u> <u>Business</u>. If you are already registered you can use VGM already.

We offer two kinds of registration:

- 1. VGM monitoring and submission only.
- 2. Full functionality of the Hapag-Lloyd Online Business including VGM monitoring/submission.

#### 3.1.1 Registration to monitor and submit the VGM only

In case you do not need all parts of our Online Business but only want to monitor and submit VGM information, you can register for the VGM monitoring and submission only by clicking on 'VGM Submission only'. After having successfully completed the registration process you will also have the possibility to download our <u>VGM Excel Tempate</u>. Please find on the following pages the detailed screens for the VGM only registration:

## **Register New User**<sup>®</sup>

Are you a registered customer with password? Please click on Login in the navigation bar.

#### Forgot your password?

Are you a new customer and want to register for Hapag-Lloyd Online Business? We offer two kinds of registration:

1. An easy way to provide VGM only

2. Full functionality for all Hapag-Lloyd Online Business - including VGM

#### 1. Registration to provide VGM only

In case you do not need vital information about your shipments and just need to provide VGM only, you can use the button "VGM Submission only" right below. We are asking you to provide some basic information which then gives you immediate access to our easy and straight forward VGM Web interface and/or to a Hapag-Lloyd specific download of an VGM Excel for providing VGM details to Hapag-Lloyd. Please use the below button to register for VGM only:

VGM Submission only

You will be guided to the following screen:

Register New User Rec	uest Password 🛱 User List 🛱 Update Account Change Password
VGM Reg	istration <sup>®</sup>
Back to Full Online Busin	less registration
	ed with an asterisk, information is mandatory to support successful registration.
My personal data	
First name	
Last name	
Company	
Street and number	
Post code	
City	
Country, State	
·····,, ·····	
Phone number	
Fax number	
E-mail address	
Repeat E-mail Addres	s
)o you like to <b>Change You</b>	Password 2
My account	0
	d and password that you will use for future log in.
Flease make up a user	
User id	(at least 6 characters, valid characters are letters, digits and #, \$, @)
Password	(at least 8 characters, at least one letter and one digit/#/\$/@)
Repeat Password	
I have read the Privacy	Statement and agree to the terms and conditions regarding the storage and processing of my data. *
	Submit Clear



Page | 7



After submitting your VGM only registration you will receive an e-mail with a link to click on to verify your registration.

mailinf@hlag.com 09:29 ⊠ An RALPH URBAN
Dear Customer,
Thank you for your application and interest to use Hapag-Lloyd Online Business. In order to confirm your registration, please click on the following link:
https://www.hapag-lloyd.com/en/online-business/my-account/confirm_registration.html?cookie=56f867a784a445cb862f848ac1e23db7&mode=C
Your local Hapag-Lloyd sales office will process your request and unlock your requested functionality of your account within a maximum of two days.
Best Regards, Hapag-Lloyd AG Ballindamm 25 20095 Hamburg Germany Phone: +49 (0) 40 3001 0 www.hapag-lloyd.com
Vorsitzender des Aufsichtsrates: Michael Behrendt Vorstand: Rolf Habben Jansen (Vorsitzender), Nicolás Burr, Anthony J. Firmin, Thorsten Haeser Sitz: Hamburg, Handelsregister: Amtsgericht Hamburg HRB 97937
Chairman of the Supervisory Board: Michael Behrendt Executive Board: Rolf Habben Jansen (CEO), Nicolás Burr, Anthony J. Firmin, Thorsten Haeser Registered Office: Hamburg, Company Register: Amtsgericht Hamburg HRB 97937

In case you are an active transport party in the shipments but you only register for 'VGM Submission only' and now you want to use as well other 'Online Business' functions you can '<u>update your account</u>' also at a later stage.

#### 3.1.2 Full Registration for Online Business features (including VGM)

If you want to provide your VGM information, and in addition also want to use other parts of our Hapag-Lloyd Online Business, you should register for the full functionality:

- Submit Bookings and Shipping Instructions
- Watch your shipment status with My Shipments
- Use enhanced Tracing features
- Use our comfortable Import Suite to manage your incoming shipments

Please find on the following pages the detailed screens for the Full Registration:

Register New User Request Password 🛱 User List 🛱 Update Account Change Password	1
Register New User®	☆
Are you a registered customer with password? Please click on Login in the navigation bar.	Please scroll down for the full registration
Forgot your password?	
Are you a new customer and want to register for Hapag-Lloyd Online Business? We offer two kinds of registra	tion:
<ol> <li>An easy way to provide VGM only</li> <li>Full functionality for all Hapag-Lloyd Online Business - including VGM</li> </ol>	





Hapag-Lloyd Referenc Hapag-Lloyd Referenc			eferences with	e already shipment us this will speed ration process.
My personal data				Ø
First name Last name				
Company				
Street and number				
Post code City				
Country, State	·	× ]		
Phone number				se scroll down for e full registration
Fax number E-mail address				
Repeat E-mail Addres	s			
Online function	Granted	Online function	Granted	Finally you can
E-INVOICE DOWNLOAD	No	SEA WAYBILL DOWNLOAD	No	submit your
Kindly note:		Kindly note:		registration by clicking 'Submit'
E-Invoice Download author your entire company; it of "single user" only.		The fact and the second s	-	
_		Please view and sign the contract for So which is required upon first usage.		
I have read the Privacy	Statement and agree to	the terms and conditions regarding the stor	age and processing of my d	lata. *
				Submit Clear





We recognize that it is important for you to know the date and time you have to submit your VGM data to Hapag-Lloyd. Therefore, we would like to show you where you can find the VGM cut-off dates.

#### 3.2.1 Cut-off dates in the Booking-Confirmation PDF

Within our PDF **Booking Confirmation** we provide the relevant cut-off dates for your shipment, including VGM cut-off dates (see below picture).

HAPAG-LLOYD AG AREA GERMANY, ROSEN	ISTRASSE 17, D-20095 HAMBURG	(AS CARRIER)	张 Hapag	-Lloyd
Our Reference: 4	2123714 Your Reference: 20	0140630104401		Page 1 of 3
Received from: THOMAS MUSTEF MUSTERMANNST D-20095 HAMBUR Name THOMA:	HAPAG-LLOYD AG AREA GERMANY, ROSENST	TRASSE 17, D-20095 HAMBURG (A	S CARRIER)	Hapag-Lloyd
Tel.         +49 40 3           E-Mail         THOMA:	Our Reference: 4212	23714 Your Reference: 201-	40630104401	Page 2 of 3
- ··	Deadline	Location	Date / Time (loc	al) Required Action
Booking C	Shipping instruction closing	HAMBURG (DEHAM)	16-Jul-2014 12:00	Provide your final BL/SWB instructions
Our Reference: Your Reference:	VGM cut-off	HAMBURG (DEHAM)	18-Jul-2014 12:00	Provide verified container gross weight (VGM)
BL/SWB No(s).:	DG booking closing	HAMBURG (DEHAM)	16-Jul-2014 16:00	Provide your final DG declaration
Summary:	DG delivery cut-off	HAMBURG (DEHAM)	18-Jul-2014 12:00	Last possible delivery of DG containers at the export terminal
Export:	Please send your shipping i	nstruction to	: doc.de@csd.hlag.co	m
	No. Type Con	tainer no. SOW Empty	pick up date/time Empty p	pick up depot Add. Info
	1 22GP	N 16-Jul-201		B DG
PONO - Purchase	Container Type Commodity		le: 28 27 31 Gross Weight: 7536,0	KGM Net Weight: 7056,0 KGM Gross Volume:
Export empty pick HHLA, CTB	DG Details		8 Packing group: 2 Limited Quanti	ty: N Excepted Quantity: N Marine polutant: N ENDIFLUORIDE, SOLID Hazardous Content:
HHLA CONTAINEF	References	CULR - Customer Load Reference	e: 20140630104401	
WALTERSHOFER D-21129 HAMBUR	Customs Details			
D-21123 HANDOR	According to shipment routin Direct: EU (AES)	ng, the following customs requirement	nts are relevant:	
	This booking confirmation is to local documentation closi		ill of lading / sea waybill data from t	the shipper in due time respectively according
From				
HAMBURG CTA,ALTENWERDEF (DEHAM)	Remarks			
	booking confirmation is now to familiarise with it.	IN REGARDING THE VGM: OLAS requirement coming into force showing VGM relevant information to mandatory for all containers departin	for you	
Import torminal at	after 1st July 2016.		-	
Import terminal pi PSA CORPORATI(	<ol><li>A VGM can be submitted</li></ol>	ainer can not be planned for shipme for cargo already in transit on or afte		
TANJONG PAGAR	June 2016. 4) A number of terminals wi	I require a VGM ahead of the contai	ner(s)	
7B KEPPEL ROAD SINGAPORE 0890	arrival making the VGM cut- be highlighted on page 1 of 5) In all cases the VGMs sh	off date obsolete. Those terminals w	ill i i i i i i i i i i i i i i i i i i	





Back to Overview

#### 3.2.2 Cut-off dates on our Website - via 'Shipments Details'

As a user with full registration for our Online Business (<u>see registration</u>), you get access to '<u>My Shipments</u>' where you can select (with the right mouse button or scroll down) a shipment and switch to Shipment Details to see all relevant cut-off dates including the one for VGM:

	Booking No.	Bill of Lading No.	Start of Transport, Port Loading	of Document Closure	Vessel Departure	Vessels	Port of Discharge, Er Transport	nd of
0	37632031	HLCU\	BUEDINGEN/HESSEN, HAMBURG	2016-06-14	2016-06-15	MSC LEIGH	CALLAO	
•	36 63	HLCUMMA 11. 31	A REAL PROPERTY AND A REAL AND A R	0040.00.44	0016-06-15	MSC LEIGH	CALLAO	
0	3310008	HLCU Market Jack 1996	GDYNIA	ext	6-06-14	IDUNA, QUEBEC EXPRESS	MONTREAL, QC, TORONTO, ON	
0	36200042	HLCUV	GDYNIA V	essel Details	etails	VALENCIA EXPRESS, JAKARTA EXPRESS, YANKI A	ASHDOD	
0	39 60	HLCUV	GARWOLIN, GDYNIA			valencia express, t Detai	le <sup>0</sup>	
0	34 99	HLCUWAW160516610	HAMBURG	V	men	Detai	13	
0	39 29	HLCUV	HAMOORG	HIDE Booking No.	35965660	VGM Cut Off	2016-06-06	11:0
	Shipme	ent Details Vesse	el Details Shippir	Reference	SPP	Cut Off Time	2016-06-07	22:0
4				norener	0.1			22.0

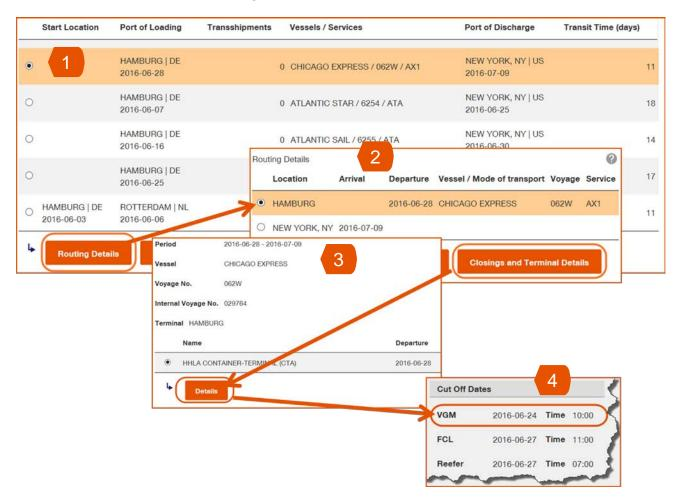
3.2.3 Cut-off dates via our Website - via 'Interactive Schedule'

Another possibility to access the VGM cut-off date in our Online Business without log-in, is supported via the 'Interactive Schedule'. Within this feature, please enter your routing and click on 'Find'

Start Location*	HAMBURG (DEHAM)	2016-06-01 🛱	Plus	4	~	week(s) $\bigcirc$ Received at your door (CH)
Via 1		e.g. 2011-12-20)				Received at container terminal (MH)
Via 2		]				
End Location*	NEW YORK, NY (USNYC)	Ë				$\bigcirc$ Delivered at your door (CH)
Export MoT	v	(e.g. 2011-12-20)				Delivered at container terminal (MH)
Import MoT	· v					
Optimize rout	ting for reefer equipment					
						Find Clear



As a result you will get a list of matching routings (1). Select the one of your choice and click on the 'Routing Details' button. On the 'Routing Details' screen (2), select the load port and click 'Closing and Terminal Details (3)'. On this screen select the export Terminal and click 'Details' again. On the Terminal Details screen (4) you will find all relevant cut off times including the VGM cut-off date.



#### 3.3 Submission of VGM via our Website

'webVGM' is the Hapag-Lloyd online solution for providing VGM data. 'WebVGM' requires a <u>registration with</u> <u>Hapag-Lloyd Online Business</u>.

#### 3.3.1 Navigation to 'WebVGM'

You can start to submit VGM data immediately after both kinds of registrations ('VGM Submission only' or the full registration). Additional applications will be granted at a later stage within the full registration, depending on our security verification process. Now you can switch to 'Shipments' in the navigation bar:

🕊 Ha	pag-Lloyd		Home C	contact Career	Press Investo	or Relations v EN v	Find in website	e Q
Products	Service Finder Offic	ces & Local Info N	News & Insights	About us	Online B	usiness		Logout 🎗
Overview	Shipments Tariffs	Rate of Exchange	Schedules	Booking	Tracing	Documents	Import	

On the following screen, please click 'WebVGM'. You can ignore the red line text, as this will be available for you when you are granted as 'Online Business' after our security verification process.



**12** | P a g e



My Shipments webVGM VGM Excel Template	
My Shipments	弇
HIDE	
	Find
HIDE	ier organization.

You will now be guided to the 'webVGM (My Transmissions)' screen:

webVG	M (My	Trans	missio	ns)			弇
HIDE							
Filter Options							0
Booking No.		Cont	ainer No.		VGM Stat	us v	
						Find	Clear
HIDE No Transmissions / S	hipments found.						
HIDE VGM Details							
Booking No.							
							0
Container	Tare		/erified Weight including tare)	Verificat (respons	ion Signature ible person)	Shipper Company (responsible company)	Status
				· · ·			

#### 3.3.2 WebVGM submission screen for all registered users

**'WebVGM'** allows you to submit the VGM details under your user account for up to five containers at a time. You can submit your VGM data once all mandatory details are entered. Mandatory details are: 'Booking Number', 'Container Number', 'Verified Weight', 'Weight Unit', 'Verification Signature' and the 'Shipper Company'. By pressing 'Get Tare and Validate' it will be verified if the container- and booking no. is known to us and if the VGM is in line with the maximal allowed gross container weight limits. In addition the system will display the tare weight and the maximal allowed gross weight of the container. If all is ok, please click the 'Submit' button (see below button picture) to send VGM. You will then get the status 'SENT' within the list. If you want to submit more than 5 containers per shipment, click the button 'New Entry'. 'View Details' will be explained under item 3.3.4 accordingly.

Get Tare and Validate	New Entry	View Details	Submit
-----------------------	-----------	--------------	--------





VGM Details							
Bookina No. 42124198							0
Container / Size Type	Tare	Max. Gross	Verified Weig	ght	Verification Signature	Shipper Company	Status
HLXU 6: 5343	4020 kg	30480 kg	30480	kg ×	JOHN DOE	JOHN DOE INC ×	SENT
	be show proceed v	nation will onl vn after you vith 'Get Tare Validate'		···· × ···· ×			
	~	Ge	t Tare and Va	lidate	New Entry	View Details	Submit

#### 3.3.3 'WebVGM' warning / error messages and what to do

If the Container No. is unknown to Hapag-Lloyd, e. g. when sending shipper's owned container data, the field of the 'Size Type' will be framed red. Move your mouse over the red framed field to get a detailed error message. In this case you are required to enter the Container Type as per the UN standard in the next right field (see link for <u>ISO Size Type details).</u>

HLCU 1234567		PREPARED
	The container number is not (yet)	
1	known at Hapag-	
-	Lloyd. Please provide the	
	container size type.	

If the Container No. is not linked to your Booking no. the message will be as per below. Please check if your container number or size type is correct. If everything is correct, please contact your local Hapag-Lloyd point of entry to solve the problem together with you, e. g. when the container is linked to another booking no.

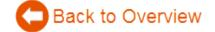
HLXU 1234567	3830 kg	32500 kg	15000	kg v	RESPONSIBLE	SHIPPER COM	PREPARED
The container is not linked to the booking.				v			
Please confirm the				v			
correctness of your input above.				v			

If the VGM exceeds the maximum allowed container weight, you will not be able to submit the VGM. The Status will be 'PREPARED', the Container No. will be framed red. Move your mouse over the Container No. and you will get the following warning:

HLXU 6126343	34000 kg	,	JOHN DOE	JOHN DOE INC	PREPARED
Verified Weight is		,			
possible range.		,			

Adjust the weight and resent.





#### 3.3.4 The use of 'View Details' within 'WebVGM'

To provide optional VGM details press '**View Details**' to switch between mandatory and additional optional fields. The optional fields provide you the opportunity to enter important information like determination date, Solas Method in order to comply with your specific country requirements:

Determ. Date	Solas Met	thod	Solas Cert.	Country	Provider Signature
7		~			NCM RAS NCM RAS
3		v			
		Get	Fare and Validate	New Entry	View Details Submit

If you want to submit more than 5 containers per shipment, click the button 'New Entry'.

#### 3.4 Submission via the Hapag-Lloyd 'VGM-Excel Template'

With the 'VGM Excel Template', Hapag-Lloyd offers you an easy and straight forward tool to provide VGM details to Hapag-Lloyd without the need to log in our website each time you want to provide a VGM. As a <u>registered Hapag-Lloyd Online Business user</u> you can click the link 'VGM Excel Template' to download the 'VGM Excel Template' from our Online Business Section:

Hapag-Lloyd	Home         Contact         Career         Press         Investor Relations •         EN •         Find in website         Q							
Products Service Finder Offices & Local Info News	s & Insights Abo	ut us Online B	usiness	Logout 💄				
Overview Shipments Tariffs Rate of Exchange	Schedules Bool	king Tracing	Documents	Import				
My Shipments webVGM VGM Excel Template								
VGM Excel Template Hapag-Lloyd's VGM Excel Template is an easy solution to submit for recurring business cases.	VGM information via (	e-mail. It is especial	ly suitable when s	ending VGM information				
Main benefits include:								
Easy one-time registration to use VGM Excel Template								
No log-in required to submit VGM information via e-mail								
<ul> <li>Validation checks prevent the most common errors</li> <li>Dispatch of acknowledgement e-mails</li> </ul>								
Status monitoring available via webVGM								
-								
Work with the VGM Excel Template								
As a security measure, we will only accept VGM Excel files from en Therefore, in order to use the VGM Excel template, you need to - make sure you are registered with our Online Business (you can - only use the registered email address when returning filled VGM	register <b>here</b> )	ered with our <b>Online</b>	e business.					
Detailed step-by-step instructions on how to use the VGM Excel T	emplate can be found	l in the user guide v	which can be down	nloaded below.				
🛂 Userguide (645.5 KB, 🔳 Pages)								
VGM Excel Template								



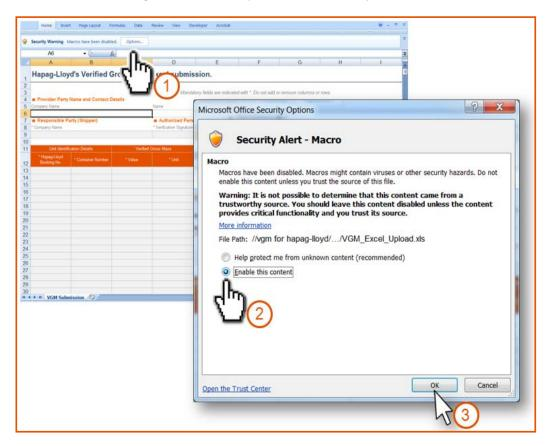


#### 3.4.1 How to work with the 'VGM Excel Template'

To expedite the submission of the Verified Gross Mass (VGM) to Hapag-Lloyd we have developed the VGM Excel file. This is a macro based Excel document that will convert your VGM data into an XML file which can then be submitted to Hapag-Lloyd by e-mail.

#### Instructions:

- 1. Download the VGM Excel file from our website and store it on your local drive.
- 2. Before starting with the VGM input, make sure that you have enabled macros.



3. Insert the VGM details, mandatory fields are marked with an asterisk.

e and send XML using Outlook te XML and Save on location
ity Country of Veig 4) Determination

Note: You can insert several VGMs for different containers across multiple bookings. Save your input until all relevant VGMs are inserted and ready for submission.

#### Description:

- Provider Party Name and Contact details: Company that submits the VGM including contact details.
- Responsible Party: This is the Shipper for whom the VGM is submitted.
- Authorized Person: The full name of the authorized and responsible party.





Mandatory VGM details:

- Booking Number or BL number
- Container Number
- VGM weight
- Unit of measure
- In case of shipper's owned container, please also provide the ISO Size Types. See link for <u>ISO Size Type details</u>.
- All other details are optional and must only be submitted in accordance with local country legislations.
- Submit the XML file using the same e-mail address you used for your registration:

Generate and send XML using Outlook
Generate XML and Save on location

If you are using 'Outlook' as your e-mail application, this button will automatically create a new e-mail with the XML file attached.

This button will create the XML file and will save it on the selected drive from where you can attach it to an e-mail later on. The e-mail must be sent to: 'vgm@edi.hlag.com'.

- 4. As soon as we receive your e-mail with the XML file, we will return an e-mail acknowledgment back to you on container level showing whether the VGM for the container was:
  - a. ACCEPTED
  - b. CONDITIONALLY ACCEPTED (exception handling in progress at Hapag-Lloyd) or
  - c. REJECTED

For more information about this messages please see these messages <u>click here</u>.

#### 3.5 VGM Monitoring with 'WebVGM'

Each Hapag-Lloyd Online Business user (including the customers using 'VGM Excel Template') will be in the position to view those bookings where his / her assigned company (organization) is involved as a transport party. Shipment data is never published to persons / users who are not involved in the transport. This function is available to all our online business customers.

All registered users can <u>monitor their transmissions via 'WebVGM'</u>. Only full registered users can make use of the <u>'My Shipments' and 'My Transmission' filter options</u>. Using the filter options, you will be able to see instantly which of your shipments have outstanding VGM information. In the 'Filter Options', fully registered Hapag-Lloyd 'Online Business users will be enabled to chose within 'WebVGM (My Shipments)' Booking- or Container No. as well as the 'VGM status'.

All 'VGM Submission only' users can only see 'My transmissions'. It gives a general overview of all of that user's recent VGM submissions with Hapag-Lloyd. Upon entering the site all of recent VGM submissions via 'WebVGM' or Excel will be displayed. <u>Transmission via portals</u> will not be visible here.

#### 3.5.1 'webVGM' Filter Options

View of the 'Filter Options' – for full registered users only:

Filter Options			0	Monitoring	0
Booking No. Container No.	VGM Status	<u> </u>	Filter by due VGM	My Shipments	
				O My Transmissio	ne
		Complete			115
		Incomplete			
				Find	Clear



#### Page | 17



"You can change the view from the filter option 'My Shipments' to 'My Transmissions'. You can also use the 'Filter by due VGM' in order to see the most time critical shipments.

View of the 'Filter Options' – for 'VGM Submission only" users:

Filter Options					?
Booking No.	Container No.	VGM Status	<b>v</b>		
			 Complete		
			Incomplete		
				Find	Clear

#### 3.5.2 'My Shipments' – for full registered users only

Depending of the use of the 'Filter Options' you can have the following view:

	Booking No.	VGM Cutoff	Customer Reference	Start of Transport, Port of Loading	Vessel Departure	End of Transport, Port of Discharge	VGM Status
0	42126201	2016-08-07		ROTTERDAM	2016-08-08	OAKLAND, CA	Incomplete
0	42129399	2016-07-05	TEST	HAMBURG	2016-07-09	SINGAPORE	Incomplete
0	42129434	2016-06-13		ANTWERP, ROTTERDAM	2016-06-16	SINGAPORE	Complete
0	42129506	2016-06-10		HAMBURG	2016-06-13	SINGAPORE	Complete
Ļ	Display Cont	ainers					Next

#### Meaning of the Columns and Buttons (My Shipments)

- Booking No.: The booking number of your shipment.
- VGM Cut Off: The indication of the date when the VGM cut off is established for the relevant vessel of the shipment.
- Customer Reference: If there is a customer reference defined for your shipment, it will be displayed here.
- Start of Transport, Port of Loading: The start location in the routing. If it is different from the first port of loading, we will also display the location name of the first port of loading. It can be different from the port of loading of the mainline carriage.
- Vessel Departure: Here you will find the planned vessel departure date at the loading port of the first vessel leg of your booking.
- End of Transport, Port of Discharge: The last port of discharge in the routing. It can be different from the port of discharge of the main carriage. If it is not the last location in the routing, we will also display the last location in the routing as well.
- VGM Status: Either Complete (Every container of this shipment has a valid VGM) or Incomplete (At least one container of this shipment does not have a valid VGM).
- **Next' button:** There are shown up to 15 entries on the list. If you have more, please click 'Next'
- **'Display Containers' button:** If you select one entry you can have a look at the Container under the 'VGM Detail':

VGM Details						
Booking No. 38433768	Customer Refe	rence SMG363				
	-					
						0
Container / Size Type	Tare	Max. Gross	Verified Weight	Verification Signature	Shipper Company	Status
FCIU 29545 22G1	2220 kg	30480 kg	kg v			
					Back to	Overvie



#### 3.5.3 'My Transmissions' – for all kind of registered users

Depending of the use of the 'Filter Options' you can have the following view:

	Booking No.	Container No.	Verification Signature	Verified Weight	Unit	Received Date	Received Time	VGM Status
0	42129543	HLXU 3108650	FLORIAN DIERCKS	18736	kg	2016-06-06	07:15	Sent
0	42129379	DSTE 1234561	JOHN DOE	18000	kg	2016-05-31	16:49	Pending
0	42129399	DSTE 1234561	JOHN DOE	16000	kg	2016-05-31	16:47	Rejected
0	42129376	HLBU 1458970	AN	17415	kg	2016-05-25	08:21	Complete
۲	42129431	TTTT 9999999	AS	15243	kg	2016-05-25	15:01	Conditional
Ļ	Display Cont	ainers						

Meaning of the Columns (My Transmissions)

- Booking No.: The booking number for this transmission.
- **Container No.:** The container number for this transmission.
- Verification Signature: The duly authorized person you obtained the weight.
- Verified Weight: The specified weight of this transmission.
- **Unit:** The unit of weight for this transmission.
- Received Date: Date when the VGM was received by Hapag-Lloyd. This may be different from the
  processing date.
- Received Time: Time when the VGM was received by Hapag-Lloyd. This may be different from the
  processing time.
- VGM Status: The status of this transmission. Possible values are: Sent (VGM sent, but not yet processed), Pending (VGM in processing, but no result yet), Conditional (VGM processed, but needs manual checking by Hapag-Lloyd), Rejected (VGM processed, but error occurred please review processing report via email), Complete (VGM processed successfully)

The explanation of the button(s) you will find in the previous item.

#### 3.6 Submission via bilateral EDI with VERMAS, IFTMIN or ANSI 304

The most preferred VGM channel by Hapag-Lloyd is the EDI channel as it enables sender and receiver to automate the VGM process, increase data quality and to gain efficiency on both sides. From a process point of view Hapag-Lloyd prefers the VERMAS message as it enables the Shipper to send VGM as early as possible and completely independent from any documentation processes. As a 2<sup>nd</sup> preferred option Hapag-Lloyd accept IFTMIN / ANSI 304. For EDIFACT based messages (VERMAS and IFTMIN), Hapag-Lloyd provides a APERAK message for each received container VGM with a status (accept, conditionally accept, reject).

#### 3.7 No VGM submission via eaSI Shipping Instructions

The Hapag-Lloyd Shipping-Instructions form 'eaSI' (electronic-advances Shipping Instructions) should not be used to submit VGM data at all. Do not use either 'Remarks' nor the 'Description of Goods' to submit VGM data or any other field within the form. A warning message will pop up before sending the form to make you aware that Hapag-Lloyd will not process VGM data, as they are not structured. Do not use the e-mail body or subject line to provide VGM information if you use the eaSI mail-function.





#### 3.8 Submission via Portals

#### Introduction

This sections provides an overview about those portals providing VGM via an EDI connection to Hapag-Lloyd.

#### Hapag-Lloyd connected portals

At the end it is the customer's choice to select his method of submitting VGM. If your choice is a portal, here you will find those portals we are currently supporting beside our own webpage and e-channels.

- CargoSmart
- Dakosy
- DBH Logistics
- Easipass
- GT Nexus
- INTTRA
- Portrix
- SEA-NACCS CENTER

For details of the different offers around VGM per portal like webpage entry, monitoring features, alerting about missing VGM, weight summarizing etc. please visit the portal. If there is any request about any portal not listed above, please contact e-mail: globalebiz@hlag.com.

For all portals a registration by customer in the respective portal is required. A registration for Hapag-Lloyd online business is not required. If you submit VGM via a portal you can monitor your data via our webpage as a full registered Online Business customer. See section about the <u>Monitoring for My Shipments</u>.





#### 3.9 VGM Answer Message (E-Mail): Reject / Accept / Conditional Accept

When sending the VGM via our 'webVGM' or via our 'VGM Excel Template', we will return an e-mail acknowledgment back to you showing whether the VGM was ACCEPTED, CONDITIONALLY ACCEPTED (exception handling in progress at Hapag-Lloyd) or REJECTED. In case of a conditionally accepted VGM your local Hapag-Lloyd office will contact you if the VGM cannot be accepted, otherwise you will receive an automatic accept as soon as the exception handling is completed. In case of rejections the e-mail will also show the reject reason which can be the following:

- Reported booking number invalid.
- Reported bill of lading/sea waybill number invalid. No booking number reported.
- No booking number reported.
- Reported booking number and bill of lading/sea waybill number invalid.
- No container number reported.
- Reported container number invalid.
- Reported container number and/or size type missing or invalid.
- No weight reported.
- Reported weight less than container tare weight.
- Reported weight exceeds maximum container gross weight.
- No unit of weight reported.
- Reported unit of weight invalid.
- No authorized person reported.
- In those cases please correct and resend the VGM.

From: S52_PROCESS_REPORTED_VGM [ <u>mailto NO-REPLY</u> Sent: Tuesday, May 24, 2016 6:57 PM To: REU BSD EDI; IT - Supply Chain Management Subject: VGM ACCEPT CPSU1749568 42129371	@HLAG.COM]			
VERIFIED GROSS MASS PROCESSING REPORT: Reported VGM for Container CPSU 1749568 ACCEPTED.	Sent: Tuesday,	OCESS_REPORTED_VGM [ <u>mailto:NO-REP</u> . May 24, 2016 6:57 PM DI; IT - Supply Chain Management	LY@HLAG.COM]	
Booking number: 12345678 Bill of lading/sea waybill number: HLCULIV160439278	Subject: VGM CONDITIONAL ACCEPT HLXU1234567 42129371 VERIFIED GROSS MASS PROCESSING REPORT:			
Local booking reference: n/a Customer reference: 04559016_000426180		Reported VGM for Container CPSU 1749568 conditiona Exception handling in progress at Hapag-Lloyd.		
	Local booking	ber: 42129371 sea waybill number: HLCULIV160439278 reference: n/a erence: 04559016_000426180	Sent: Tuesday, Ma To: REU BSD EDI; I	ESS_REPORTED_VGM [ <u>mailto:NO-REPLY@HLAG.COM]</u> ay 24, 2016 6:57 PM T - Supply Chain Management ECT CPSU1749568 42129371
				MASS PROCESSING REPORT:
			Reported VGM fo	r Container CPSU 1749568 REJECTED.
			Reason: The repo resend VGM.	rted weight less than container tare weight. Please
			Booking number:	42129371

Booking number: 42129371 Bill of lading/sea waybill number: HLCULIV160439278 Local booking reference: n/a Customer reference: 04559016\_000426180





## 4. Hapag-Lloyd VGM support

#### 4.1 VGM 'Reminder Mail'

Our focus is to serve you. That is why we are helping you with your duty to submit the VGM data to the carrier. We provide you with some helpful reminder mails if your VGM data are still missing:

- If our IT system recognize your container has been reach the Container yard ('GATE IN')
- 24 hours before the VGM cut-off

If the cut-off has been passed without your VGM data, we are not allowed to load your container, but we will serve you with a 'VGM OVERVIEW' mail with the container numbers concerned.



